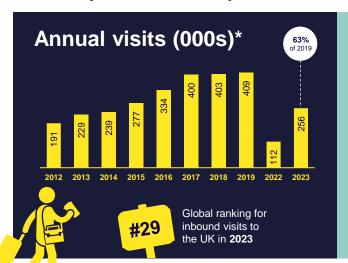


Market snapshot Visitor Profile

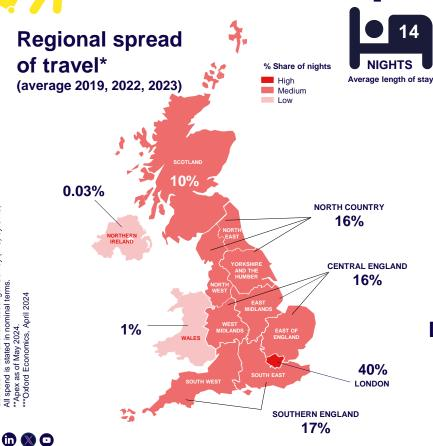
£257

2012





Annual visitor spend (£m)* 2023 £382 2022 £235 2019 £560 2018 £486 2023 erage spend 2017 £513 per visit 2016 £377 £1,491 2015 £353 2014 £391 Global ranking for 2013 £340



from Hong Kong. (2023)***

The UK ranks first among

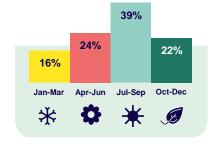
European destinations visited by outbound overnight travellers



inbound spend in

the UK in 2023

Seasonal spread of travel* (2023)



Departure & Destination Airports (2023)**





VisitBritain

Sources: *International Passenger Survey (IPS) by ONS;

17F Garden Square

Travis Qian **Country Manager Hong Kong** Travis.gian@visitbritain.org

968 West Beijing Road Shanghai 200041, China



Purpose of travel* (2023)









